
Siberian Husky Training: The Ultimate Guide to Training Your Siberian Husky Puppy

Siberian Huskies are intelligent and active dogs that require consistent training and socialization to become well-behaved companions. This comprehensive guide provides step-by-step instructions, tips, and techniques to effectively train your Siberian Husky puppy from obedience basics to advanced commands.

1. Start Training Early

The best time to start training your Siberian Husky puppy is between 8 and 16 weeks of age. During this time, puppies are most receptive to learning and are eager to please. Starting training early will help to establish a strong foundation for good behavior throughout your dog's life.



Siberian Husky Training - The Ultimate Guide to Training Your Siberian Husky Puppy: Includes Sit, Stay, Heel, Come, Crate, Leash, Socialization, Potty Training and How to Eliminate Bad Habits by Brittany Boykin

🚖 🚖 🚖 🚖 4.4 out of 5		
Language	: English	
File size	: 3615 KB	
Text-to-Speech	: Enabled	
Screen Reader	: Supported	
Enhanced types	etting : Enabled	
Print length	: 167 pages	
Lending	: Enabled	

DOWNLOAD E-BOOK

2. Use Positive Reinforcement

Positive reinforcement is the most effective way to train your Siberian Husky puppy. This means rewarding your puppy for good behavior with treats, praise, or play. Avoid using punishment, as this can damage your bond with your dog and make them more resistant to training.

3. Be Consistent

Consistency is key when training your Siberian Husky puppy. Use the same commands every time and be consistent with your rewards and corrections. This will help your puppy to learn what is expected of them and to behave appropriately.

4. Socialize Your Puppy

Socialization is essential for a well-rounded Siberian Husky. Expose your puppy to different people, animals, and environments to help them develop into a confident and well-adjusted dog. Socialization should begin early and continue throughout your dog's life.

5. Crate Training

Crate training is a great way to housetrain your Siberian Husky puppy and to provide them with a safe and secure space. Start by introducing your puppy to the crate gradually and make sure to make it a positive experience. Never use the crate as punishment.

6. Leash Training

Leash training is essential for keeping your Siberian Husky puppy safe and under control. Start by teaching your puppy to walk on a leash in a quiet area. Gradually increase the distractions and practice in different environments.

7. Potty Training

Potty training can be challenging, but it is important to be consistent and patient. Take your puppy outside frequently and reward them for going potty in the designated area. Clean up any accidents immediately and avoid punishing your puppy for mistakes.

8. Basic Obedience Commands

Once your Siberian Husky puppy has mastered the basics, you can start teaching them basic obedience commands such as sit, stay, come, and down. Use positive reinforcement and practice in different environments.

9. Advanced Commands

Once your Siberian Husky puppy has mastered the basic obedience commands, you can start teaching them more advanced commands such as heel, recall, and off-leash training. These commands require more time and practice, but they can be great for enhancing your bond with your dog and giving them more freedom.

10. Troubleshooting

Training a Siberian Husky puppy can be challenging at times. If you are having trouble, here are a few tips:


- Be patient and consistent.
- Use positive reinforcement.
- Break down commands into smaller steps.

- Practice in different environments.
- Seek professional help from a veterinarian or dog trainer if needed.

Training your Siberian Husky puppy requires time, patience, and consistency. By following the tips and techniques in this guide, you can raise a well-behaved and happy companion who will bring you years of joy.

Click here to download a free printable version of this guide.





Siberian Husky Training - The Ultimate Guide to Training Your Siberian Husky Puppy: Includes Sit, Stay, Heel, Come, Crate, Leash, Socialization, Potty Training and How to Eliminate Bad Habits by Brittany Boykin

★ ★ ★ ★4.4 out of 5Language: EnglishFile size: 3615 KBText-to-Speech: Enabled


Screen Reader	:	Supported
Enhanced typesetting	:	Enabled
Print length	;	167 pages
Lending	;	Enabled





Celebrating Christmas Spirit with Angel Paws Holiday

The Magic of Angel Paws Holiday Christmas is a season of giving and joy, and the Angel Paws Holiday perfectly embodies the...



Second Edition Pdf No Audio: A Comprehensive Guide to the Latest Release

The Second Edition Pdf No Audio is the latest release of the popular Second Edition software. This new version offers a number of significant...